

MAY 2016

ACTION PLAN FOR ESTABLISHING SHIP EMISSION CONTROL ZONES IN CHINA

ICCT **POLICY UPDATES** SUMMARIZE REGULATORY AND OTHER DEVELOPMENTS RELATED TO CLEAN TRANSPORTATION WORLDWIDE. On 4 December 2015, China's Ministry of Transport (MOT) released an action plan for implementing Ship Emission Control Zones (ECZs)¹ in three key coastal regions: the Yangtze River Delta Region (YRD), the Pearl River Delta Region (PRD) and the Bo Sea Region (also known as the Jingjinji Region). The action plan includes a general target, principles, applicability, geographic boundaries, as well as specific requirements and supporting measures for establishing ECZs. The plan represents one of the deliverables promised in MOT's five-year (2015-2020) special action plan to control emissions from ships and ports, released in August 2015. Subsequently, on 1 February 2016, MOT released additional information on the early adoption of the Yangtze River Delta Region ECZ with the Shanghai Municipal Transportation Commission.

This policy update summarizes the specific actions to be implemented in the three key ECZs and compares them to standard emission control areas (ECAs) designated by the International Maritime Organization (IMO).

BACKGROUND

The public health impact of exposure to air pollution in China is significant. According to the World Health Organization's (WHO) estimate, in 2010 nearly 1.2 million premature deaths in China were attributable to exposure to outdoor air pollution. Shipping ports are a major, and often overlooked, source of air pollution, and seven of the ten busiest ports in the world are located in China. In Hong Kong, with the world's third busiest port, the shipping industry was the largest source of fine suspended particulates $PM_{2.5}$ from all sectors in 2010 (Figure 1). It was also the biggest contributor of NO_x in that year. In the Yangtze River Delta Region, the world's busiest port—the Port of Shanghai—contributed 12% of the City of Shanghai's total emissions of sulfur dioxide (SO₂), 9% of nitrogen oxides (NO_x), and more than 5% $PM_{2.5}$ in 2010.²



2 Fu, Q., Shen, Y., & Zhang, J. (2012). On the ship pollutant emission inventory in Shanghai port. *Journal of Safety* and Environment, 12(5), 57-64.

¹ The term "ECZ" here is used to differentiate the domestic emissions control areas with the standard IMO emissions control areas (ECAs).

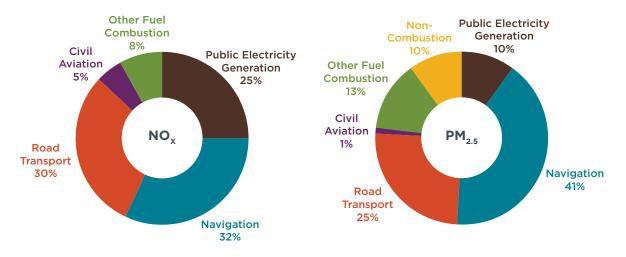


Figure 1. Emissions by source in Hong Kong, 2010. Data from the Hong Kong Environmental Protection Department website.

China's government has taken a variety of steps to control air pollution from ports and from ship activities near shore. In April 2015, MOT initiated the national Green Port Program, which assesses and certifies the overall environmental performance of a port. The newest National Air Quality Standards³, which came into effect on 1 January 2016, tightened the standard for PM emissions and designated MOT³ to implement regional emission control zones. Another important legislation, the Act of National Prevention and Control of Atmospheric Pollution,⁴ added specific requirements for ships concerning fuel quality, engine standards, and shore power adoption. In addition, new engine standards for vessels on inland waterways and coastal vessels are currently under review, and a special action plan for controlling emissions from ports and ships was released by MOT in August 2015 with concrete goals and actions for the 2015-2020 period. The Action Plan summarized below is one of the outcomes of this comprehensive action plan.

HIGHLIGHTS OF THE ACTION PLAN

APPLICABILITY

The Action Plan applies to all vessels operating within the ECZ boundary, with the exception of fishing vessels, sports vessels, and military vessels. Generally speaking, the boundary is 12 nautical miles offshore of the three regions (Figures 2–5); the Plan also applies to inland waterways within the regions. The boundary may be extended in 2020 or beyond, following a systematic evaluation of current actions. There are several "core port cities" identified in each region, which will take the lead in implementing ECZs.

³ Find the full text of the standard via: http://kjs.mep.gov.cn/hjbhbz/bzwb/dqhjbh/dqhjzlbz/201203/ t20120302_224165.htm

⁴ Find the full text of the legislation via: http://baike.baidu.com/view/84079.htm



Figure 2. Map of ECZ regions *Source: ICCT, based upon Waterborne Transport Research Institute* (*WTI*) *input*



Figure 3. Definition of the YRD ECZ region and core port cities. *Source: ICCT, based upon WTI input*





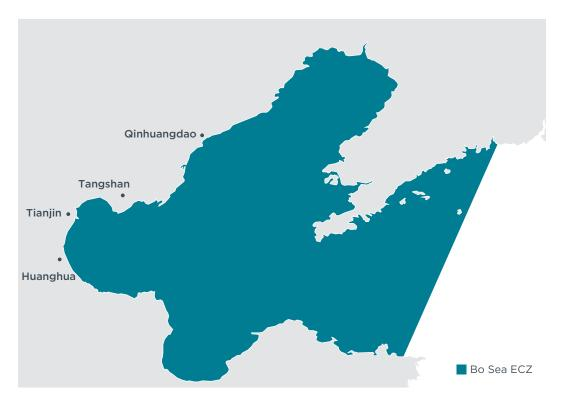


Figure 5. Definition of the Bo Sea ECZ region and core port cities. *Source: ICCT, based upon WTI input*

REQUIREMENTS

The ECZs primarily aim to reduce emissions by requiring the use of higher quality marine fuels. Unlike fuels used for on-road engines, ship engines use much dirtier fuels (Figure 6). These engines are more efficient in terms of producing propulsion power, but emit larger amounts of SO_x , PM, and NO_x as a direct result of both the poor fuel quality and the high sulfur content, which limits the application of diesel aftertreatment technologies.

The proposed fuel sulfur limit is set at 5,000 ppm, an improvement from the current 3.5% (35,000 ppm) global limit, but less stringent than the 0.1% (1,000 ppm) requirement within IMO designated ECA regions. The Action Plan also strongly recommends the use of shore power to reduce NO_x emissions within the ECZs. Finally, the sulfur limit within ECZs is subject to tightening to 0.1% after the 2019 systematic evaluation. Independently, IMO will impose a global 0.5% (5,000 ppm) fuel sulfur limit in either 2020 or 2025.

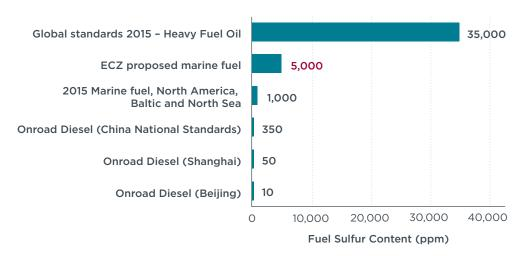


Figure 6. Fuel quality of different mobile sources, data from ICCT analysis

TIMELINE OF REQUIREMENTS

The specific requirements outlined above will be phased in over four years. By the end of December 2019, an evaluation of the current actions is due to consider expansion of the ECZ region, tightening up fuel sulfur limits and taking other actions.

Table 1. Specific actions of ECZs by phase

Phase Start Date	Actions	Notes
1 January 2016	For capable ports: Sulfur content ≤5000 ppm for vessels at berth	
1 January 2017	For core ports: Sulfur content ≤5000 ppm for vessels at berth (except for 1 hour after arrival and 1 hour before departure)	Equivalent alternatives are allowed: shore
1 January 2018	For all ports: Sulfur content ≤5000 ppm for vessels at berth for all ports in region	power, aftertreatment technologies, etc.
1 January 2019	For all ports: Sulfur content ≤5000 ppm for vessels entering ECZ zone	

YANGTZE RIVER DELTA REQUIREMENTS

On 1 February 2016, MOT provided additional information on the proposed ECZ requirements for the YRD, which go beyond the basic requirements summarized above. Starting from 1 April 2016, the YRD ECZ will mandate all ships berthing in four core ports within this region use 5,000 ppm sulfur content fuel, in essence implementing the 2017 requirements 9 months early. According to the Shanghai Municipal Transportation Commission, they will release a work-plan for implementing ECZ soon.



Figure 7. Current IMO ECAs around the world, source: DNV GL

COMPARISON TO IMO ECA

The ECZ differs from an IMO ECA in many ways. First and foremost, a standard ECA is designated by IMO and all ECAs should employ the same standards for emissions. ECZs are designated by the Chinese government with their own distinct yet similar regulations for emission control in comparison to an IMO ECA. Some of the IMO ECAs only control

for SO_x while others control for both SO_x and NO_x (Figure 7). For now, ECZs only control for SO_x. Additionally, the IMO ECAs do not have the most stringent regulations on NO_x and SO_x (and, indirectly, PM). The California ports, regulated by the California Air Resources Board (CARB), have set up more stringent rules than IMO's ECA standards.

Below is a timeline showing when different emission control regions came into effect (Figure 8). Table 2 summarizes the different attributes of the existing emission control regions.

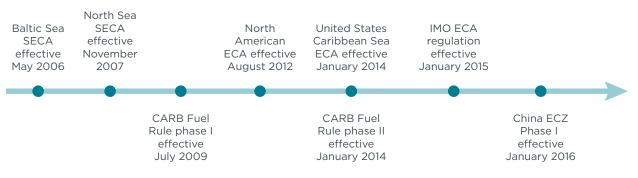


Figure 8. Timeline of special areas with specific regulations to control emissions from ships and ports

			Regulations	
Area	Applicability	Boundary	so _x	NO _x
Baltic Sea SECA	All vessels calling to ports of EU member states and vessels transiting this region	Roughly an area of 100 nm by 800 nm	1000 ppm	N/A ¹
North Sea SECA		Roughly an area of 300 nm by 500 nm	1000 ppm	N/A ¹
California coast (CARB fuel rule)	All ocean-going vessels within boundary	24 nm offshore, whole coastline	Marine gas oil or Marine diesel oil ²	N/A ¹
North American ECA	All vessels within boundary	200 nm offshore, whole coastline	1000 ppm	Tier III
United States Caribbean Sea ECA	All vessels within boundary	200 nm offshore, whole coastline	1000 ppm	Tier III
China ECZ	All vessels within boundary, except for fishing vessels, sport vessels and military vessels	12 nm offshore, partial coastline	5000 ppm	N/A ¹

[1] Global (Tier II) standards only.

[2] Qualified heavy fuel oil users can file for exemptions if in compliance with North American ECA rules.

POTENTIAL IMPACTS

According to the Shanghai Municipal Transportation Commission, Phase I fuel regulation in ECZs (5,000 ppm sulfur content fuel for ships at berth) will contribute to a 10% reduction in primary $PM_{2.5}$ and an 18% reduction in SO_x from marine vessels. Phase II fuel regulation in ECZs (5,000 ppm sulfur content fuel for ships entering ECZ regions) will reduce $PM_{2.5}$ emissions from oceangoing vessels by about 60% and 80% respectively for SO_x

According to the MOT, by 2020, SO_x and PM emissions from ships in three ECZ regions would be reduced by 65% and 30% respectively in comparison to 2015.